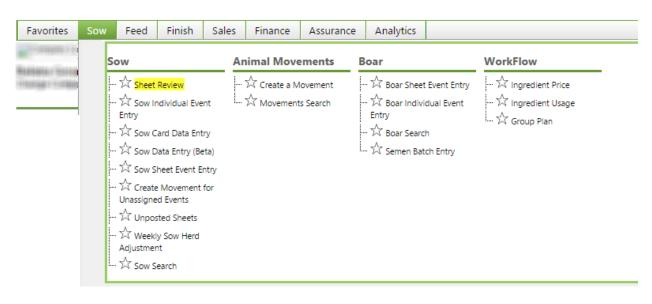
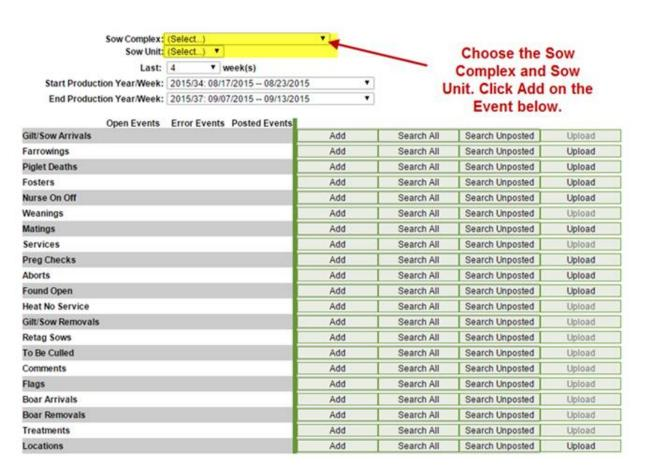


Phone 952.215.3233 • Fax 877.289.3860 • support@metafarms.com


Weanings



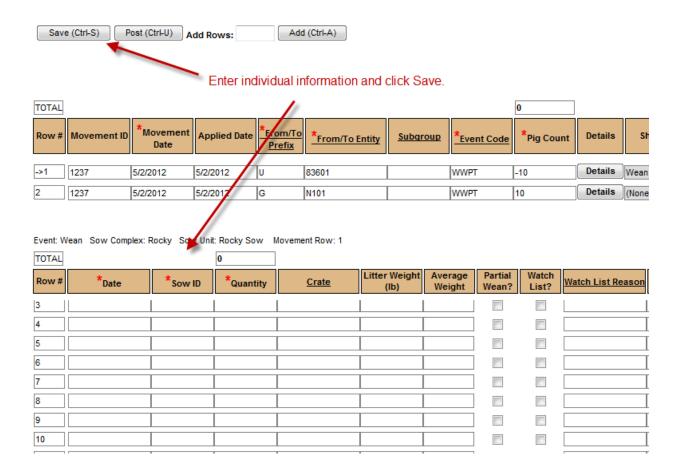


1 | Page Updated: 12/28/2015

Areas in yellow will auto fill or fill in as you tab through them. The first line of the movement is where the pigs are coming from. The number of pigs coming from the sow unit will be to the negative. The second line is where the pigs are going. This number will be to the positive.



Scroll to the right and click details. Once you have clicked on the Details button you will get your data entry grid to enter the individual data. Fill in the required (*) information for each ID being entered. There is also optional information that may be entered depending on your company setup. Make sure you have the same number of pigs weaned in the grid as you have specified in the movement.



Once data is successfully saved, it is ready to be posted.

Movement was SAVED without errors. Save (Ctrl-S) Post (Ctrl-U) Add Rows: Add (Ctrl-A)

Note: If you have errors in your data grid you can still Save and Post those that do not contain errors. You can then come back later to correct those errors. See Sheet Review.

Click Post. You will get a popup screen telling you it is posting and then has successfully posted the designated number of events.